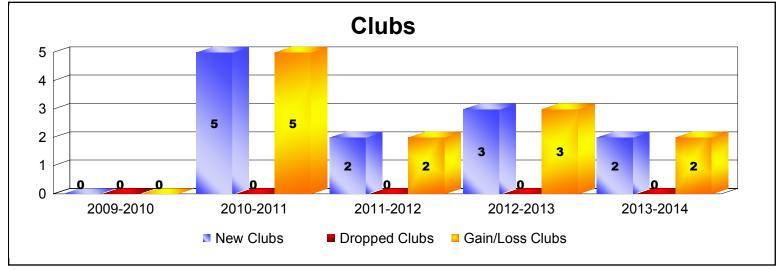
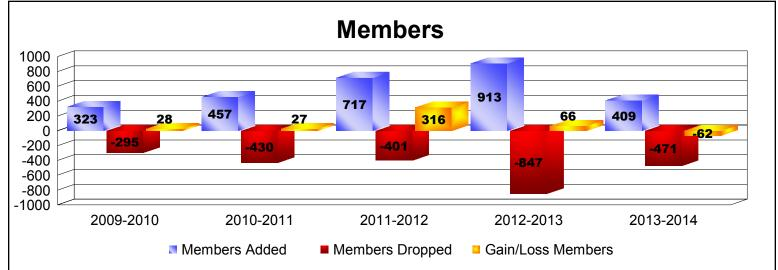
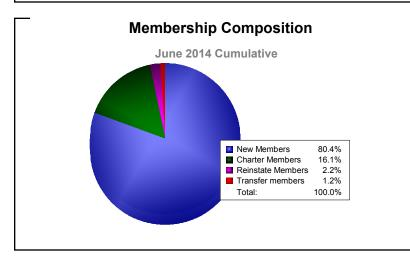
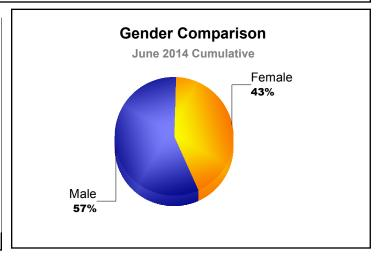
District 300A3 As of June 2014 Cumulative

Year	New Clubs	Dropped Clubs	Gain/ Loss Clubs	New Members	Charter Members	Reinstate Members	Transfer Members	Total Member Added	Total Members Dropped	Gain/ Loss Members
2009-2010	0	0	0	297	0	16	10	323	-295	28
2010-2011	5	0	5	298	128	9	22	457	-430	27
2011-2012	2	0	2	555	67	93	2	717	-401	316
2012-2013	3	0	3	670	142	87	14	913	-847	66
2013-2014	2	0	2	329	66	9	5	409	-471	-62
Average	2	0	2	430	81	43	11	564	-489	75









MBR0065 Page 1 of 1 9/2/2014 12:30:06PM